


Screening and Brief Intervention activities in Dutch Accident & Emergency (A&E) hospital units

A survey amongst healthcare professionals and managers

Myrna Keurhorst, MSc Miranda Laurant, PhD










Introduction

- Worldwide highest alcohol consumption in EU
- Potential of secondary care settings









Introduction


- Worldwide highest alcohol consumption in EU
- Potential of secondary care settings



- Implementation rate of SBI
- Professionals' attitudes










Objective

- To assess to which extent SBI is implemented by A&Ephysicians and A&E-nurses in The Netherlands.
- 2. To evaluate if and how implementation of SBI could be improved.










Respondents

- A&E-managers (N=50)
 - Unit characteristics and policies
- A&E-physicians (N=87) and A&E-nurses (N=151)
 - Familiarity with guidelines
 - Attitudes against working with hazardous and harmful drinkers
 - SBI activities










Familiarity with guidelines

Physicians mainly <u>underestimated</u> recommended drinking limits:










Familiarity with guidelines

Physicians mainly <u>underestimated</u> recommended drinking limits: 67.8% vs 62.2% underestimation amongst nurses










Familiarity with guidelines

- Physicians mainly <u>underestimated</u> recommended drinking limits: 67.8% vs 62.2% underestimation amongst nurses
- Nurses mainly <u>overestimated</u> recommended drinking limits:










Familiarity with guidelines

- Physicians mainly <u>underestimated</u> recommended drinking limits: 67.8% vs 62.2% underestimation amongst nurses
- Nurses mainly <u>overestimated</u> recommended drinking limits:
 16.9% vs 6.8% overestimation amongst physicians









Attitudes against working with hazardous and harmful drinkers

Role security

• Physicians: 3.2 (SD 0.69)

• Nurses: 3.6 (SD 0.72)


Therapeutic commitment

Physicians: 4.2 (SD 0.60)

Nurses: 4.3 (SD 0.56)









Results A&E managers (3)

SBI activities


- Most common in age group up to 18 years:
 - 16% of A&E units always screen
 - 36% of A&E units always undertake BI

A&E-managers' opinions

- Importance of improving screening: 7
- Importance of improving brief interventions: 6.8










Results A&E managers (4)

Main perceived barriers

- Lack of:
 - Time
 - Knowledge and skills
 - Rationale
 - Follow-up after SBI
 - Patient motivation
- Is the A&E- setting suitable?









Conclusion

Room for improvement


- Uniform guidelines
- Follow-up
- Privacy
- Education

Implementation activities required

Mainly for improving attitudes and knowledge









Questions

m.keurhorst@iq.umcn.nl



